### This is the ASP default view

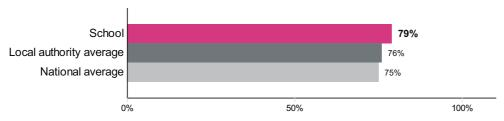
# **Burlington Infant School** (URN: 117833)

#### Key stage 1

This is provisional data for 2017/18.

## Percentage achieving at least the expected standard in reading

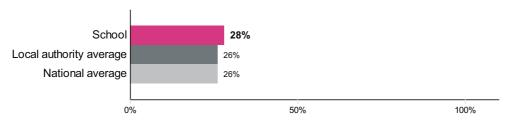
Number of pupils = 78



Percentage achieving at least the expected standard in reading

#### Percentage achieving greater depth in reading

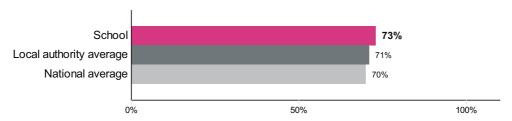
Number of pupils = 78



Percentage achieving greater depth in reading

## Percentage achieving at least the expected standard in writing

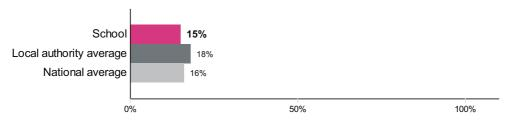
Number of pupils = 78



Percentage achieving the expected standard in writing

#### Percentage achieving greater depth in writing

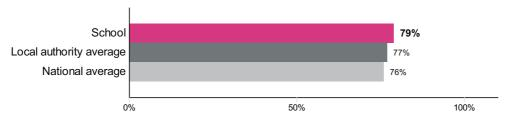
Number of pupils = 78



Percentage achieving greater depth in writing

# Percentage achieving at least the expected standard in maths

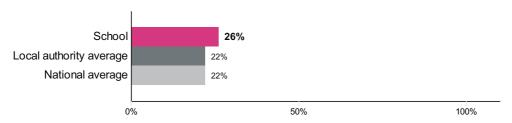
Number of pupils = 78



Percentage achieving at least the expected standard in maths

# Percentage achieving greater depth in maths

Number of pupils = 78



Percentage achieving greater depth in maths